

SR-CANOPY KIT INSTALLATION



Contents

1.0	0 SHIPPING CONTENTS			
2.0	IMPO	RTANT INFORMATION		
2.	1 PU	RPOSE		
2.	2 PR	ODUCT OVERVIEW		
2.	3 MA	NUAL OVERVIEW		
2.	4 SAI	-ETY		
2.	5 MA	AINTENANCE		
2.	6 REI	ATED DOCUMENTS		
3.0	INSTA	LLATION INSTRUCTIONS		
3.	1 TO	OLS & EQUIPMENT		
3.	2 INS	TALL SR-CANOPY KIT		
	3.2.1	Disconnect the Battery6		
	3.2.1	Attach Canopy Kit Brackets		
	3.2.2	Canopy Frame		
	3.2.3	Attach Cover to Canopy Frame9		
	3.2.4	Mount Canopy Cab to Snowrator11		
4.0	CANO	PY KIT BRACKET ASSY DRAWING12		
5.0	CANO	PY CAB MFG WARRENTY		

SR-CANOPY KIT INSTALLATION



1.0 SHIPPING CONTENTS

SR-CANOPY KIT				
ITEM	QTY	P/N	DESCRIPTION	PICTURE
1	1	90117	CANOPY, CAB	SEE BELOW
2	1	SM10252-W	CANOPY HOLDER, LEFT	<
3	1	SM01252-W-R	CANOPY HOLDER, RIGHT	J
4	4	80750	QUICK RELEASE PIN W/LANYARD, 1/4	
5	4	TRPC-1434S	SCREW, MACHINE, TRUSS - SS, 1/4-20 x 3/4	
6	4	FWSS-14	WASHER, FLAT - SS, 1/4	0
7	4	SSNNC-14	NUT, NYLOCK - SS, 1/4	

90117 CANOPY, CAB, SR				
ITEM	QTY	P/N	DESCRIPTION	PICTURE
1	2	649-05002	TUBE ASM-SIDE RAIL BACK, PART A	
2	2	649-05003	TUBE ASM-FRONT SIDE RAIL, PART B	\square
3	2	649-04113	ARC CENTER BAR, PART C	(
4	2	749-04896	ARC END BAR LH & RH, PART D	
5	2	749-04897	POLE-UPRIGHT FRONT, PART F	
6	2	649-04114	POLE-UPRIGHT REAR, PART G	
7	4	689-00197	FLEXIBLE ROD, PART H	
8	1	689-00196	FLEXIBLE ROD-CENTER, PART I	
9	1	649-04117	MOUNTING ROD PART J	>
10	1	790-00502	COVER-SNOW CAB	
11	10	710-1842A	SET SCREW, 1/4-20 X .38	-



2.0 IMPORTANT INFORMATION

2.1 PURPOSE

The purpose of this installation guide is to provide detailed instructions on how to assemble the canopy cab and mount it to your Snowrator with our custom mounting brackets.

2.2 **PRODUCT OVERVIEW**

The SR-Canopy Kit for the Snowrator is a protective canopy that provides the operator with protection from the harsh winter elements. The kit comes with the canopy cab and mounting brackets to allow installation on your Snowrator. The SR-Canopy Kit has the following features:

- Durable, clear vinyl and heavy-duty, tear-resistant fabric
- Reflective fabric for safety
- Convenient side storage pouch
- Easy installation

Please take the time to verify you have received all the parts in the shipping list.

2.3 MANUAL OVERVIEW

The assembly and installation of the SR-Canopy Kit consists of attaching the mounting brackets to the Snowrator, assembling the Canopy Cab, and mounting the Canopy Cab to the mounting brackets. The Canopy Cab frame has three different assemblies which make up the frame, (2) Side Assemblies, (1) Arch Assembly, and (1) Flexible Rod Assembly. The cover is attached to the frame and then the Canopy Cab is mounted to the SnowRator.

2.4 SAFETY

Use caution when assembling the flexible rods to the Canopy Cab. It is recommended that safety goggles and gloves be worn when assembling and installing this product.

2.5 MAINTENANCE

For cleaning, use mild soap and water.

For storage, remove the quick-release pins and lift unit from canopy brackets.

2.6 RELATED DOCUMENTS

See the following documents for more information.

• Snowrator Owner's Manual



3.0 INSTALLATION INSTRUCTIONS

WARNING

Before Working on This Machine

• Switch Engine to <u>OFF</u>



- Please note that this installation guide is for a **standard machine only**.
- The hose and electrical harness routing may be different depending on the attachments that may already be installed on your machine.
- A SNOWRATOR machine is shown for all assembly photos.
- For any questions please contact us at toll free (877) 482-204 Mon-Fri 8 a.m. to 4:30 p.m.

For any questions please contact us at toll free (877) 482-2040 Mon-Fri 8 a.m. to 4:30 p.m.

SR-CANOPY KIT INSTALLATION

REV 1



3.1 TOOLS & EQUIPMENT

TOOLS			
ITEM	QTY	DESCRIPTION	РНОТО
1	1	RATCHET	
2	1	SOCKETS: 7/16"	
3	1	ALLEN WRENCH, 1/4 (INCLUDED)	
4	1	PHILIPS SCREWDRIVER NO. 2	
5	1	CABLE TIE CUTTERS	

SAFETY EQUIPMENT			
ITEM	QTY	DESCRIPTION	РНОТО
1	1	GLOVES	Ś
2	1	SAFETY GOGGLES	

For any questions please contact us at toll free (877) 482-2040 Mon-Fri 8 a.m. to 4:30 p.m.

5



INSTALL SR-CANOPY KIT

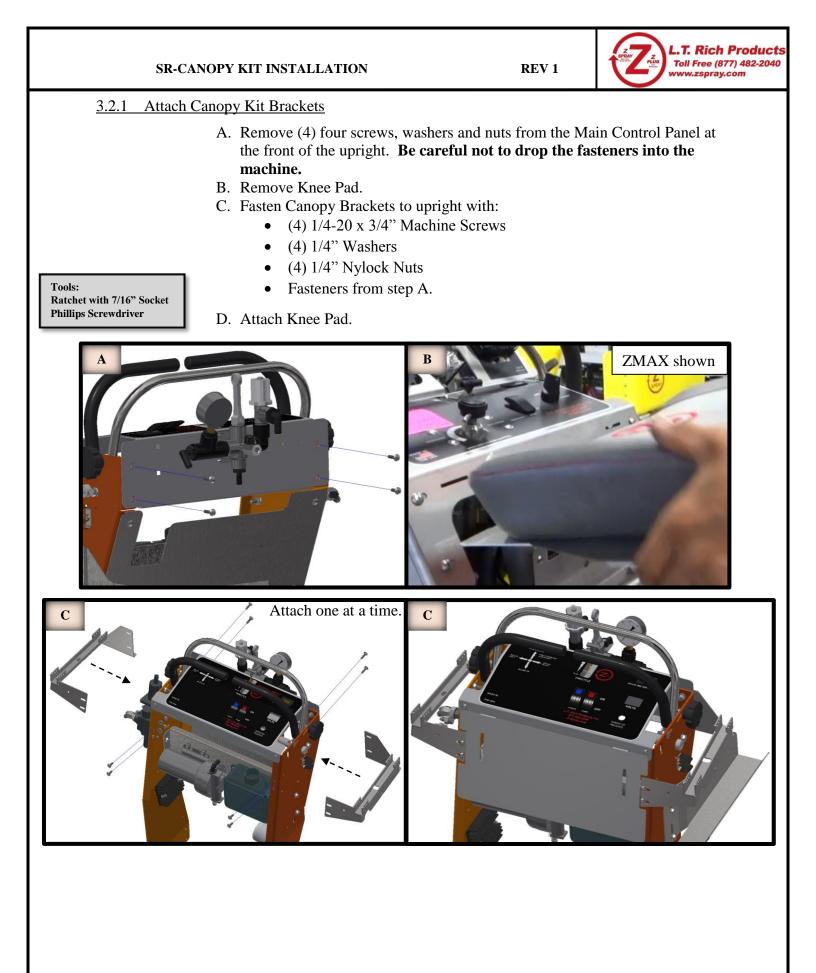
Disconnect the Battery

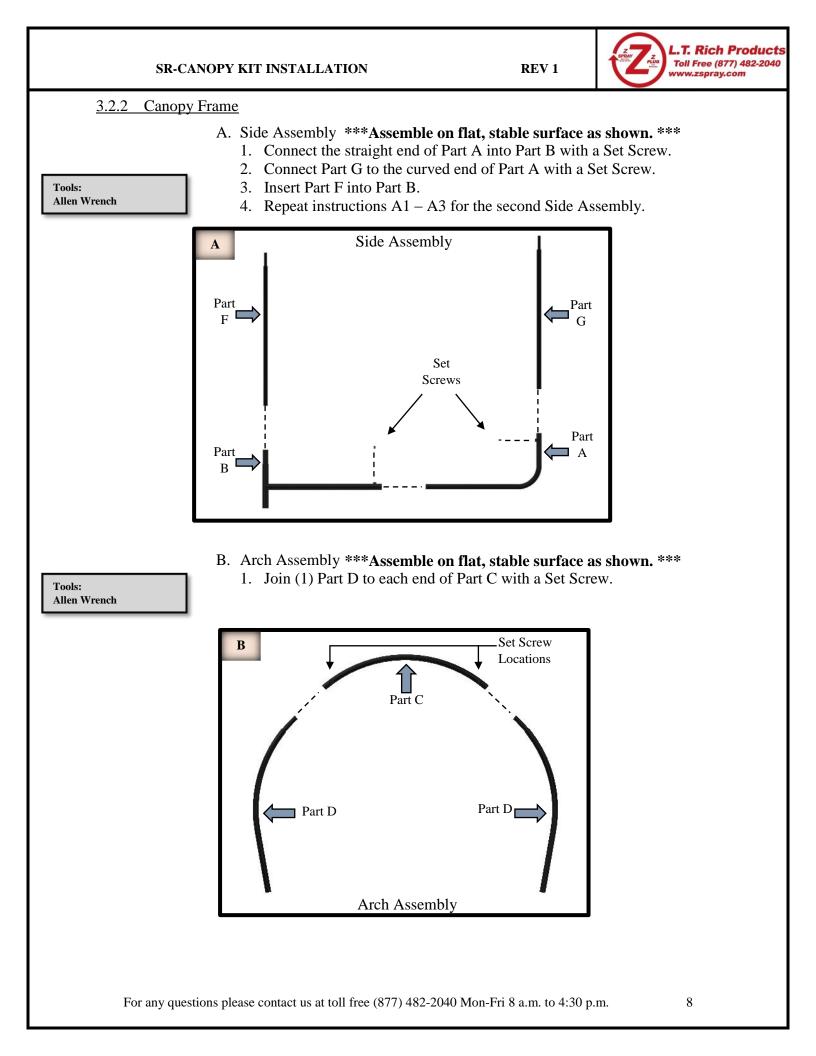
3.2

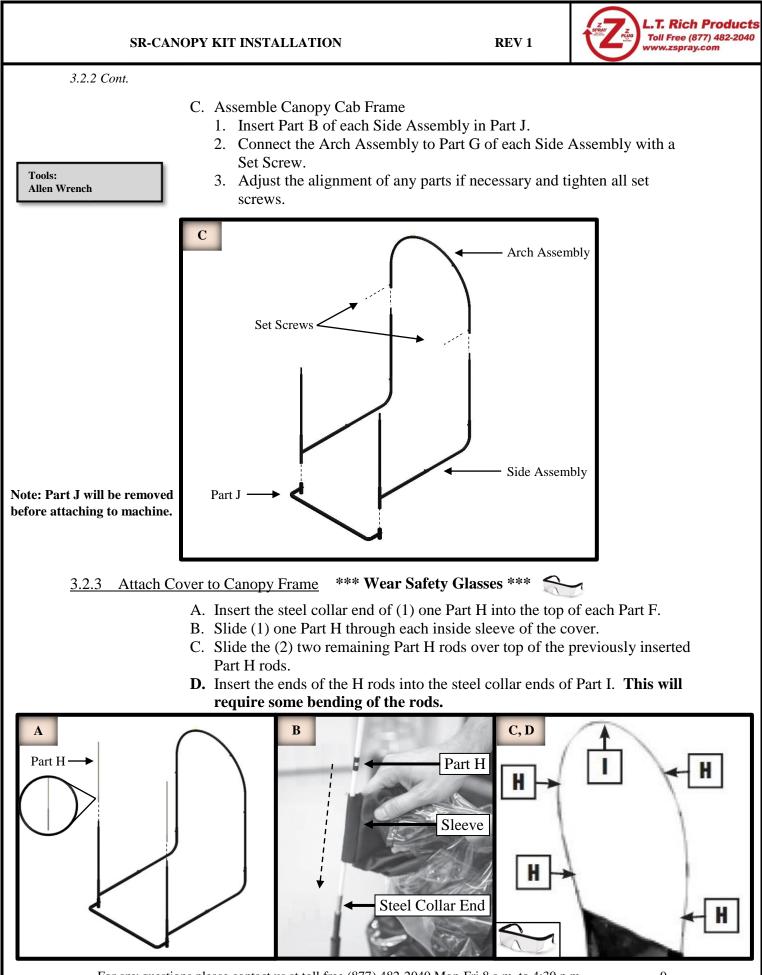
3.2.1



..T. Rich Products Toll Free (877) 482-2040 www.zspray.com

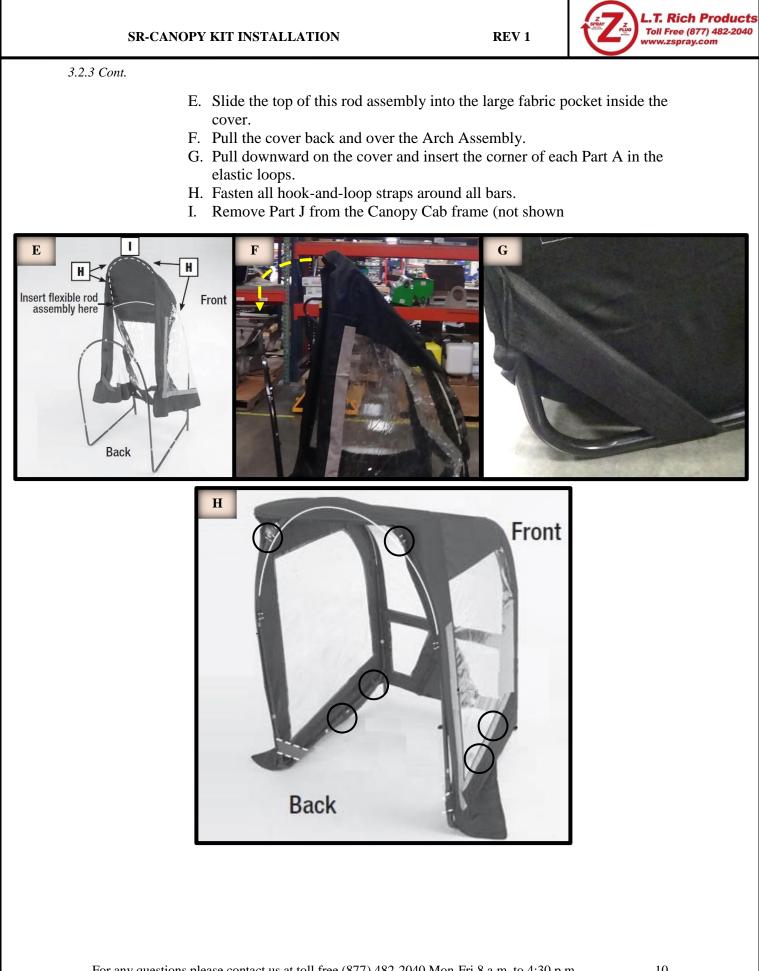






For any questions please contact us at toll free (877) 482-2040 Mon-Fri 8 a.m. to 4:30 p.m.


9





3.2.4 Mount Canopy Cab to Snowrator

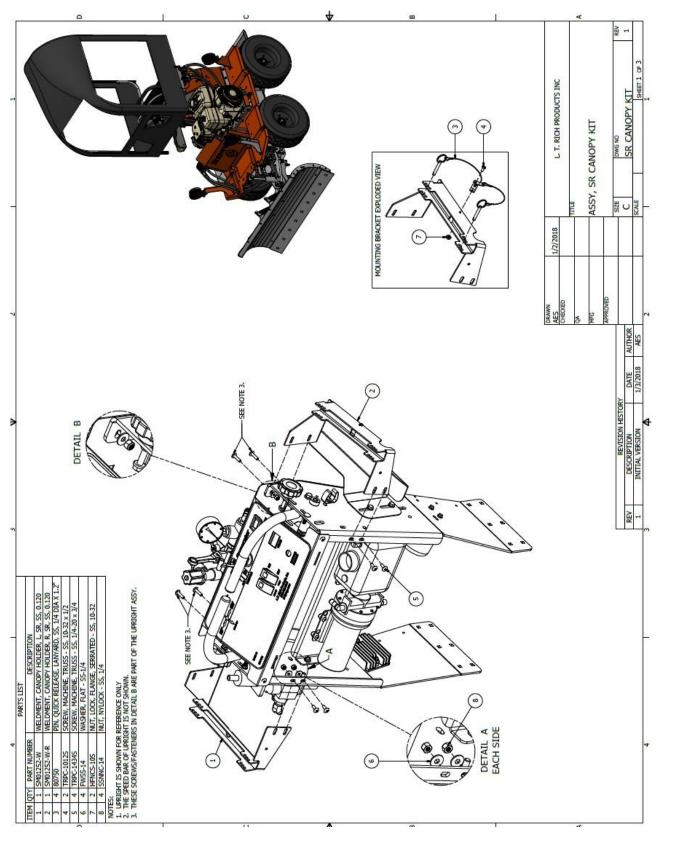
- A. Remove all (4) Quick-Release Pins from the Canopy Kit Brackets.
- B. Set Canopy Cab in Canopy Kit Brackets.
- C. Insert all (4) Quick-Release Pins in Canopy Kit Brackets.



For any questions please contact us at toll free (877) 482-2040 Mon-Fri 8 a.m. to 4:30 p.m.



4.0 CANOPY KIT BRACKET ASSY DRAWING





5.0 CANOPY CAB MFG WARRENTY MANUFACTURER'S LIMITED WARRANTY FOR



The limited warranty set forth below is given by MTD LLC with respect to new merchandise purchased and used in the United States and/or its territories and possessions, and by MTD Products Limited with respect to new merchandise purchased and used in Canada and/or its territories and possessions (either entity respectively, "MTD").

"MTD" warrants this product (excluding its Normal Wear Parts and Attachments as described below) against defects in material and workmanship for a period of one (1) year commencing on the date of original purchase and will, at its option, repair or replace, free of charge, any part found to be defective in materials or workmanship. This limited warranty shall only apply if this product has been operated and maintained in accordance with the Operator's Manual furnished with the product, and has not been subject to misuse, abuse, commercial use, neglect, accident, improper maintenance, alteration, vandalism, theft, fire, water, or damage because of other peril or natural disaster. Damage resulting from the installation or use of any part, accessory or attachment not approved by MTD for use with the product(s) covered by this manual will void your warranty as to any resulting damage.

Normal Wear Parts are warranted to be free from defects in material and workmanship for a period of thirty (30) days from the date of purchase. Normal wear parts include, but are not limited to items such as: batteries, belts, blades, blade adapters, tines, grass bags, wheels, rider deck wheels, seats, snow thrower skid shoes, friction wheels, shave plates, auger spiral rubber and tires.

Attachments — MTD warrants attachments for this product against defects in material and workmanship for a period of one (1) year, commencing on the date of the attachment's original purchase or lease. Attachments include, but are not limited to items such as: grass collectors and mulch kits.

HOW TO OBTAIN SERVICE: Warranty service is available, WITH PROOF OF PURCHASE, through your local authorized service dealer. To locate the dealer in your area:

In the U.S.A.

Check your Yellow Pages, or contact MTD LLC at P.O. Box 361131, Cleveland, Ohio 44136-0019, or call 1-800-800-7310, 1-330-220-4683 or log on to our Web site at www.mtdproducts.com.

In Canada

Contact MTD Products Limited, Kitchener, ON N2G 4J1, or call 1-800-668-1238 or log on to our Web site at www.mtdcanada.com.

This limited warranty does not provide coverage in the following cases:

- Log splitter pumps, valves, and cylinders have a separate one- year warranty.
- Boutine maintenance items such as lubricants, filters, blade sharpening, tune-ups, brake adjustments, clutch adjustments, deck adjustments, and normal deterioration of the exterior finish due to use or exposure.

- c. Service completed by someone other than an authorized service dealer.
- d. MTD does not extend any warranty for products sold or exported outside of the United States and/or Canada, and their respective possessions and territories, except those sold through MTD's authorized channels of export distribution.
- e. Replacement parts that are not genuine MTD parts.
- f. Transportation charges and service calls.
- g. MTD does not warrant this product for commercial use.

No implied warranty, including any implied warranty of merchantability or fitness for a particular purpose, applies after the applicable period of express written warranty above as to the parts as identified. No other express warranty, whether written or oral, except as mentioned above, given by any person or entity, including a dealer or retailer, with respect to any product, shall bind MTD. During the period of the warranty, the exclusive remedy is repair or replacement of the product as set forth above.

The provisions as set forth in this warranty provide the sole and exclusive remedy arising from the sale. MTD shall not be liable for incidental or consequential loss or damage including, without limitation, expenses incurred for substitute or replacement lawn care services or for rental expenses to temporarily replace a warranted product.

Some states do not allow the exclusion or limitation of incidental or consequential damages, or limitations on how long an implied warranty lasts, so the above exclusions or limitations may not apply to you.

In no event shall recovery of any kind be greater than the amount of the purchase price of the product sold. Alteration of safety features of the product shall void this warranty. You assume the risk and liability for loss, damage, or injury to you and your property and/or to others and their property arising out of the misuse or inability to use the product.

This limited warranty shall not extend to anyone other than the original purchaser or to the person for whom it was purchased as a gift.

HOW STATE LAW RELATES TO THIS WARRANTY: This limited warranty gives you specific legal rights, and you may also have other rights which vary from state to state.

IMPORTANT: Owner may be required to present proof of purchase to obtain warranty coverage.

MTD LLC, P.O. BOX 361131 CLEVELAND, OHIO 44136-0019; Phone: 1-800-800-7310, 1-330-220-4683 MTD Canada Limited - KITCHENER, ON N2G 4J1; Phone 1-800-668-1238

GD0C-100167 REV. A

For any questions please contact us at toll free (877) 482-2040 Mon-Fri 8 a.m. to 4:30 p.m.